

User Manual

www.doughty-engineering.co.uk

T57000/10 Doughty Half Coupler



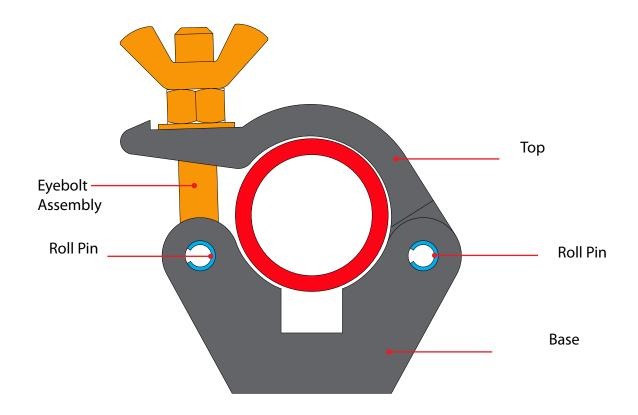


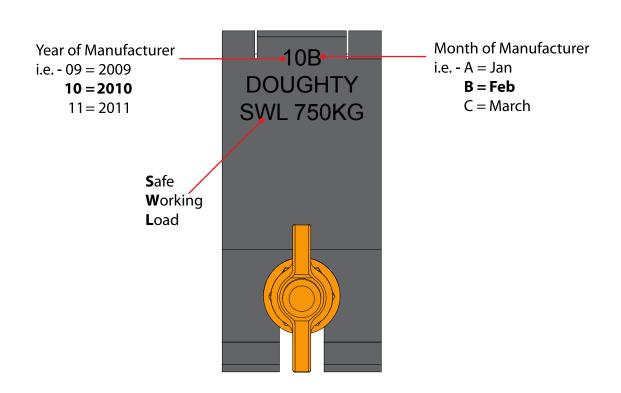




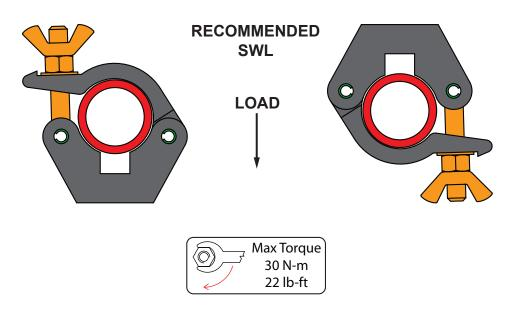
www.doughty-engineering.co.uk

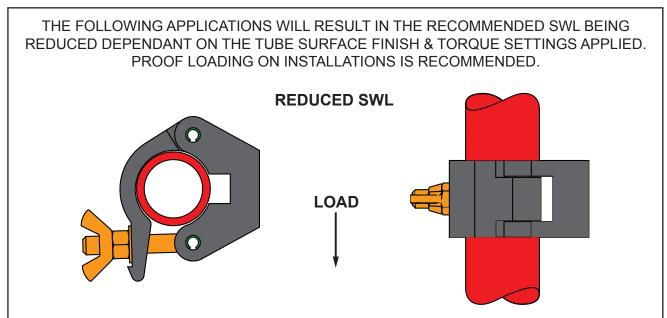
NB: The TUV Certificate endorses T57000 Polished coupler only.

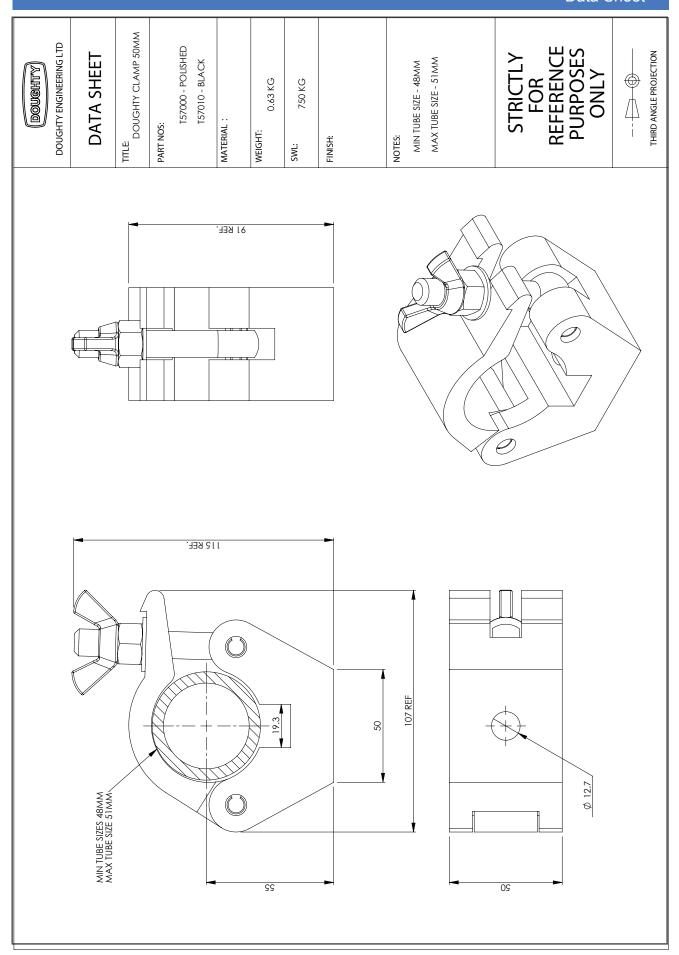


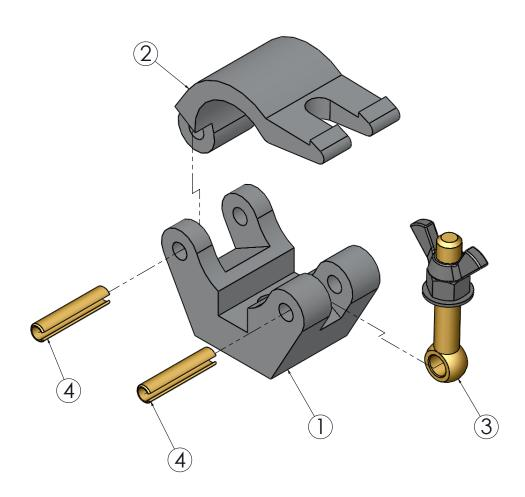


- 1. Never exceed the Safe Working Load (SWL) shown on the clamp.
- 2. Only use the clamp within the designed tube parameters (48-51mm)
- All clamps should be visually inspected before use. In the event of any damage the clamp should be taken out of service and returned to an 'Approved Doughty Service Agent' for inspection. (see our dealer locator on our web site for a comprehensive list of Authorised Service Agents)
- 4. When used in conjunction with other accessories, care must be taken to ensure that the minimum SWL of any component is not exceeded.
- 5. Doughty Engineering Ltd does not recommend using any clamps which do not fully encompass the tube for overhanging. All open clamps including hookclamps should be used in a vertical orientation only.









DOUGHTY PRODUCTS MUST ONLY BE SERVICED / REPAIRED BY AN AUTHORISED SERVICE AGENT. SPARE PARTS ARE ONLY AVAILABLE TO THESE AGENTS

| ITEM NO. | PART NUMBER | DESCRIPTION | Spares/QTY. | |
|----------|-------------|---|-------------|--|
| 1 | TH156 | DOUGHTY CLAMP BASE - 50MM | 1 | |
| 2 | TH157 | DOUGHTY CLAMP TOP - 50MM | 1 | |
| 3 | T78000 | M12 X 70 EYEBOLT FIXING ASSY | 1 | |
| 4 | F790 | 0.375" X 1.75" STAINLESS STEEL ROLL PIN | 2 | |

T57000 - DOUGHTY CLAMP

| DOUGHTY | DRAWN | MC |
|--------------|-------|----------|
| DOMENII A | DATE | 21.12.10 |
| NOT TO SCALE | Rev | 1 |



Doughty Engineering Limited

CROW ARCH LANE, RINGWOOD, HANTS, BH24 1NZ. ENGLAND Telephone: +44 (0) 1425 478961 Fax: +44 (0) 1425 474481 www.doughty-engineering.co.uk email:sales@doughty-engineering.co.uk

EC DECLARATION OF CONFORMITY

Doughty Engineering Limited hereby certify that the equipment stated below has been designed to comply with all relevant sections of the specifications referenced below and complies with all the applicable Essential Requirements of the EC Directives and amendments and the National Laws and Regulations adopting these Directives.

Description: Doughty Half Coupler

Model/s: Part No. T57000 / T57010

SWL: 750Kg **Factor:** 5:1

are in conformity with the provision of the following EC Directives:

MACHINERY DIRECTIVE 98/37/EC

Harmonised Standards applied:

EN 292-1-2:1991

BS EN ISO 9001:1994

Safety Tested: DIN 31000 03.79

Safety Tested: DIN EN 74 12.88

National Technical Standards & Specifications applied:

BS 7905-1:2001

Signed:

Date:23-04-08

Name: Nigel Curtis Position: Technical Director

///lants.

Being the responsible person appointed by the manufacturer.

CE

DEQ 083 Rev 4

Company Registration No. London 972614
Registered Office: Crow Arch Lane, Ringwood, Hants, BH24 1NZ
Directors: M.B.Lister. J.C.G. Chiverton. N.D. Curtis. S.C. Wright



Certificate



No: B 99 03 20319 006

Doughty Engineering Ltd.

Crow Arch Lane Ringwood, Hampshire BH24 1NZ Great Britain

with production facilities 20319

is authorized to label the following products with the

certification mark E

as shown in the certification mark list. See also notes overleaf.

Product: Rohrkupplungen für mechanische Verbindung

Half Couplers

Model: T57000 Standard

Parameters: Max. load capacity: 750kg
Tube diameter: 48-50mm

Width: 50mm
Thickness of the bottom: 19mm

Material: 6082 (AlSi1MgMn) Weight: 641g

The product meets the relevant safety requirements and was tested according to:

DIN 31000 03.79 DIN EN 74 12.88 (in Anlehnung)

Report No: 01301602801, E - (B 97 02 20319/001)

Released with the above certificate number by the certification body of TÜV PRODUCT SERVICE GMBH.

Department: TFDEMA / MAS Date: 03-03-99

TÜV PRODUCT SERVICE GMBH · Zertifizierstelle · Ridlerstrasse 31 · D-80339 München



Doughty Engineering Ltd

Crow Arch Lane Ringwood, Hampshire, BH24 1NZ

Tel: +44 (0) 1425 478961 Fax: +44 (0) 1425 474481

email: sales@doughty-engineering.co.uk Web: www.doughty-engineering.co.uk

Note: Whilst every effort has been made to ensure that the information contained within this manual is correct, Doughty Engineering does not accept any liability for errors or omissions. Specifications and technical data are intended for guidance purposes only and may vary.